Strategic Growth

ACTIVELY MANAGED BRI | A: TSGAX C: TSGCX I: TISGX



Inception		Average Annual Total Returns						
	Date	YTD	1-year	3-year	5-year	10-year	SI	
Without sales charges								
Class A ¹	10/05/00	3.45%	8.40%	1.01%	4.73%	2.98%	2.29%	
Class C ¹	02/02/04	3.28%	7.93%	0.36%	4.02%	2.24%	2.89%	
Class I ²	08/14/23	3.45%	N/A	N/A	N/A	N/A	7.42%	
DJ Mod Aggressive Port Index		5.60%	16.22%	3.93%	8.16%	7.33%		
With sales charges								
Class A ¹		-2.24%	2.48%	-0.88%	3.56%	2.40%	2.04%	
Class C ¹		2.28%	6.93%	0.36%	4.02%	2.24%	2.89%	

PAST PERFORMANCE DOES NOT GUARANTEE FUTURE RESULTS. Investment return and principal value of an investment will fluctuate; therefore, an investor's shares, when redeemed, may be worth more or less than their orginal cost. Current performance may be higher or lower than the performance data quoted. Visit timothyplan.com for the most recent month-end performance.

The Dow Jones Moderately Aggressive Portfolio Index is a member of the Relative Risk Index Series and designed to measure a total portfolio of stocks, bonds, and cash, allocated to represent an investor's desired risk profile. The Dow Jones Moderately Aggressive Portfolio Index risk level is set to 80% of the Dow Jones Global Stock CMAC Index's downside risk (past 36 months). It is not possible to invest directly in an index.

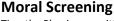
The illustration is based on a hypothetical \$10,000 investment in A Class shares. All results shown assume reinvestment of dividends and capital gains. The maximum sales load on Class A shares is 5.5%; the maximum CDSC on Class C shares is 1%.











Timothy Plan is committed to maintaining **BIBLICALLY RESPONSIBLE PORTFOLIOS**.





PRO-LIFE, PURITY, FAMILY, BIBLICAL LIFESTYLE, LIBERTY, SOBRIETY, LONGEVITY, STEWARDSHIP

SECTOR WEIGHTING



UNDERLYING FUNDS



UNDERLYING MANAGERS

Westwood Management Corp.

Small Cap Value Fund, Large/Mid Cap Value Fund

Chartwell Investment Partners

Large/Mid Cap Growth Fund, Aggressive Growth Fund

Barrow, Hanley, Mewhinney & Strauss

Fixed Income Fund, High Yield Bond Fund, Defensive Strategies Fund [TIP Sleeve], Growth & Income Fund

Eagle Global Advisors

International Fund, Israel Common Values Fund

CoreCommodity Management

Defensive Strategies Fund [Commodity Sleeve]

Chilton Capital Management

Defensive Strategies Fund [REIT Sleeve]

Victory Capital Management

US Small Cap Care ETF, International ETF, US Large/Mid Cap Core Enhanced ETF, High Dividend Stock Enhanced ETF, Market Neutral ETF



Strategic Growth ACTIVELY MANAGED BRI | A: TSGAX C: TSGCX

Fund Advisor

Timothy Partners, Ltd., the Advisor to the Trust handles the day-to-day asset allocation of the Fund.

Objective

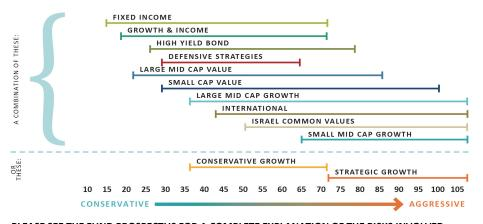
The investment objective of the Fund is to generate medium to high levels of long-term capital growth..

Strategy

The Strategic Growth Fund is an asset allocation fund that invests in other Timothy Plan funds (the "Traditional Funds"). Within the guidelines set forth in the prospectus, the Advisor determines the specific asset allocation of the Traditional Funds. Each day the Strategic Growth Fund is open for business, the Advisor reviews the asset allocation program and reallocates, as necessary, for any new assets invested in the Fund. As necessary, TPL also reallocates the Strategic Growth Fund's investments in the Traditional Funds at the end of each fiscal quarter to maintain the asset allocation program.

Fund Risk

The Strategic Growth Fund is a fund of funds, therefore it is subject to the risks associated with each of the traditional funds and ETFs in which it invests. Because it invests in domestic equity funds and ETFs, it is subject to the specific risks associated with investing in the stock markets, including cap sizes, sector risk, and name selection. It also invests in funds and ETFs comprised of foreign securities; therefore it is subject to the stock risks plus the risks of the foreign exchanges' rules and trade volumes, the foreign governments' actions, and the exchange rates. The Fund invests in traditional bond funds and is therefore subject to the risks associated with yield changes, asset backed securities, credit risks, and sector risk.



PLEASE SEE THE FUND PROSPECTUS FOR A COMPLETE EXPLANATION OF THE RISKS INVOLVED WITH EACH FUND. Risk chart is for illustrative purposes only.


PORTFOLIO ALLOCATION MODEL

At least 75% of its assets will be invested in the following:

Fixed Income Fund High Yield Bond Fund International Fund	0 - 40% 0 - 7.5% 0 - 45%
US Small Cap Core ETF US Large/Mid Cap Core Enhanced ETF	0 - 16.5% 0 - 40%
US Large/Mid Cap Core ETF	0 - 40%
High Dividend Stock Enhanced ETF	0 - 20%
High Dividend Stock ETF	0 - 20%
Market Neutral ETF International ETF	0 - 10% 0 - 45%

MUTUAL FUND DETAILS

Investment Style: Asset Allocation Fund Total Net Assets: \$33.7 mil



CALENDAR YEAR RETURNS

	A
2023	 7.66%
2022	-13.74%
2021	11.70%
2020	8.10%
2019	18.83%
2018	-12.29%
2017	11.54%
2016	4.67%
2015	-4.46%
2014	1.07%

Past performance does not guarantee future results. The performance data quoted represents past performance and current returns may be lower or higher. The investment return and principal value will fluctuate so that an investor's shares, when redeemed, may be worth more or less than the original cost. To obtain performance information current to the most recent month-end, please call the Fund at 800.846.7526.

BEFORE INVESTING, CAREFULLY CONSIDER THE FUND'S INVESTMENT OBJECTIVES, RISKS, CHARGES, AND EXPENSES OF THE INVESTMENT COMPANY. A PROSPECTUS IS AVAILABLE FROM THE FUND BY CALLING 800.846.7526, VISITING MF.TIMOTHYPLAN.COM, OR YOUR FINANCIAL PROFESSIONAL THAT CONTAINS THIS AND OTHER MORE COMPLETE, IMPORTANT INFORMATION. PLEASE READ IT CAREFULLY BEFORE INVESTING OR SENDING MONEY.

Because the Timothy Plan Funds do not invest in excluded securities, the Funds may be riskier than other funds that invest in a broader array of securities. There are risks when a fund limits its investments to particular sized companies, and all companies are subject to market risk.

Investing involves risk, including the potential loss of principal. To read more about Timothy Plan and access fund information, including the prospectus, fact sheets, performance, and holdings for each fund, go online: mutual funds at mf.timothyplan.com. Mutual funds distributed by Timothy Partners, Ltd., member FINRA.

¹ The returns shown for periods prior to the share class inception date (including returns since inception, which are since fund inception) include the returns of the fund's oldest share class. These returns are adjusted to reflect any higher class-related operating expenses of the newer share classes, as applicable. For more information please visit: www.columbiathreadneedleus.com/investor/ investment-products/mutual-funds/appended-performance.

² CLASS I SHARES can only be purchased through a Registered Investment Advsior or by an Institution for its own account. The Class I Share prospectus is available from the fund.